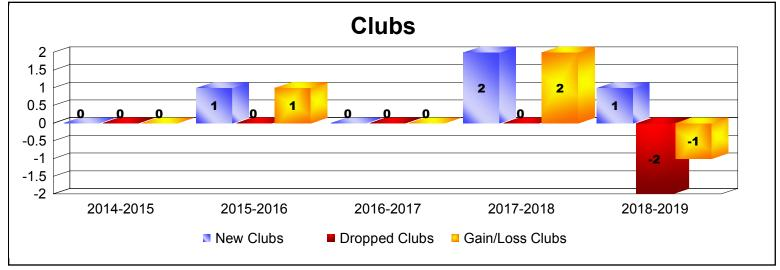
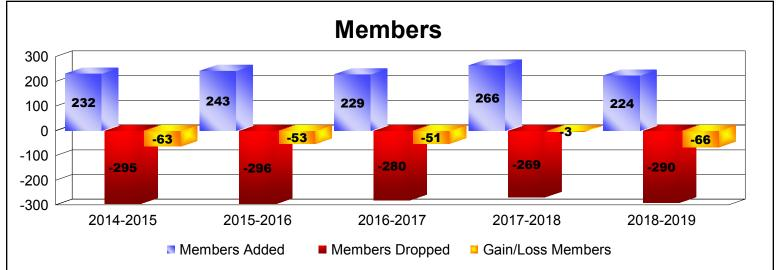
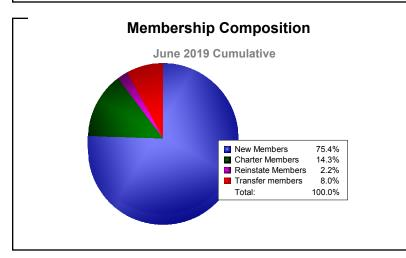
District 24 I

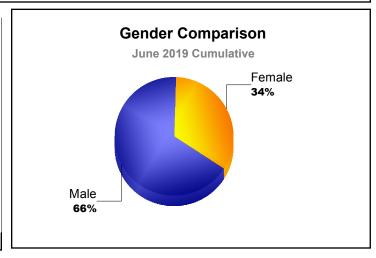
As of June 2019 Cumulative

Year	New Clubs	Dropped Clubs	Gain/ Loss Clubs	New Members	Charter Members	Reinstate Members	Transfer Members	Total Member Added	Total Members Dropped	Gain/ Loss Members
2014-2015	0	0	0	199	4	9	20	232	-295	-63
2015-2016	1	0	1	197	26	4	16	243	-296	-53
2016-2017	0	0	0	197	0	3	29	229	-280	-51
2017-2018	2	0	2	184	58	14	10	266	-269	-3
2018-2019	1	-2	-1	169	32	5	18	224	-290	-66
Average	1	0	0	189	24	7	19	239	-286	-47









MBR0065 Page 1 of 1 10/3/2019 3:10:40PM